



Phonics Activity



After watching our phonics video about the digraph 'oa' we would like you to make your own 'oa' book. Draw pictures and write the words, or cut and stick the pictures here to help you make your book.






Daily Learning Activity

Today's activity links with our maths activity! We have given you the recipe to make playdough (you can miss out the cream of tartar if you don't have any!!) for your maths learning, so with your dough, we would like you to make some of the characters or objects from the story. Maybe you could make the 3 bears, Goldilocks and 3 beds? Be as creative as you can. Here are some ideas for you.





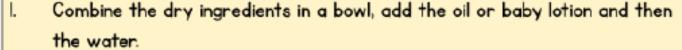
Maths Activity

Have a go at making your own playdough.

Remember to measure out your ingredients carefully.

No Cook Playdough Recipe

- 2 cups of flour
- ½ cup of salt
- 2 tablespoons of cream of tartar
- 2 tablespoons of oil or baby lotion
- I cup of hot water



- You could also add some food colouring here if you would like a colourful dough.
- Stir everything together and then knead the dough until you are happy with the consistency.

