### "Good Morning Year 3"

## Tuesday 2nd February 2021

# Maths Week 5

ppt.com


# Maths - Week 5 Lesson 2





Starter – to warm up our brains 1) How many fingers?

2) Which set does **not** show 25?



2P



# Walt: make tally charts S2S: I can


- draw presentable lines
- use comparative vocabulary
- use a tally chart to record data systematically



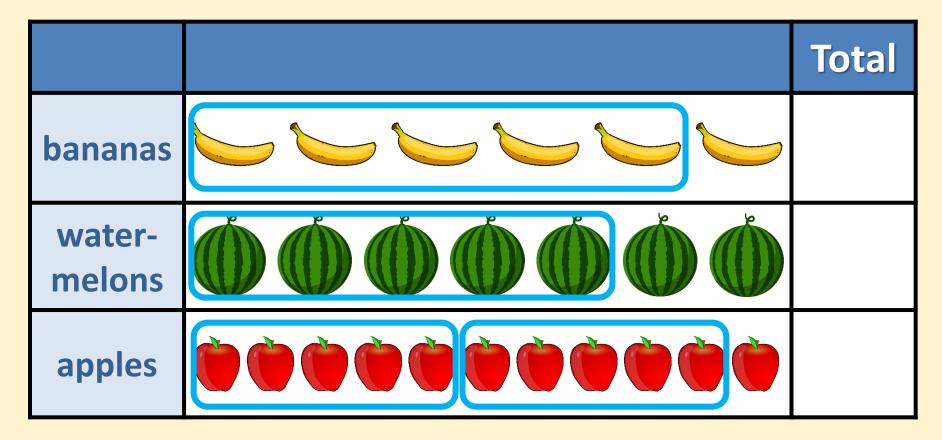
## Let's learn




#### How many of each fruit can you see? What is the best way to count them?



#### Is there an easier way to count them? We can group them in 5s.




#### Draw a tally to represent each type of fruit



# **Guided Practise**

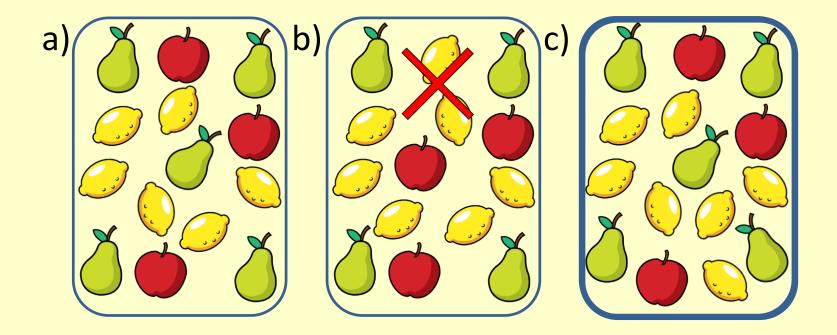




#### Which set of fruit matches the tally chart?

Fruit	Tally
apples	11
pears	Ш
lemons	JHT

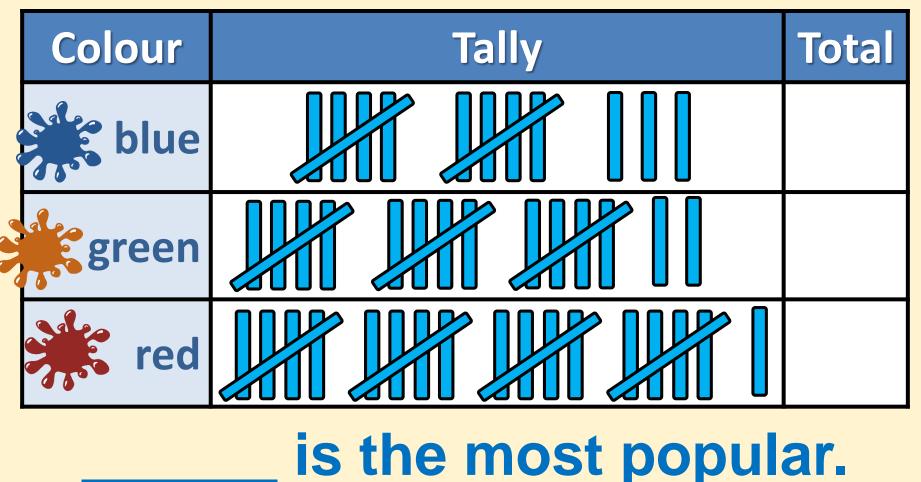




#### Is there an easier way to draw and count them? We can use sticks or tallies to represent the fruit.

	Total
bananas	
water- melons	
apples	

#### Which was the most popular?



#### Which is the odd one out? Can you explain why?

Snack	Tally	Total
cookie		
crisps		
apple		
muffin		

# Over to you -Independent questions



# Problem Solving



# True or false? I saw more cars than bikes and buses together.

Vehicle	Tally	Total
Bikes		
Cars		
Buses		

