Non-screen activities for book lovers



2. idea

These 25 fun book-based ideas will help you explore your favourite stories and maybe inspire your own!

Can you take the story from your favourite book and turn it into a short poem?



Write a letter to your favourite author. What will you tell them or ask them?



3 Alternative ending. Think of your favourite book and re-write the final chapter of it.



Get creative!
Make your own
bookmark to use
when you read. How
will you decorate it?



5 Turn your favourite book into a comic strip. Writing a story doesn't always have to be about the words!



6 Reading wish list. Make a list of all the books you'd like to read in the future.




Decorate an item to look like your favourite book character. You could choose a stone, a wooden spoon or something else!



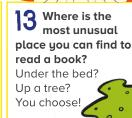


Make a puppet of a famous book character.

You could use a sock, a paper bag or even your finger!



Design a new costume for your favourite book character. How will you make it different from the original?



14 A word of advice. What advice would you give to your favourite book character? How could you help them?






topic.

a reporter.

Write a news
report based on a
famous book. What
happened? Who?
Where and how?
Don't forget a catchy



18 Take the first line of your favourite book and use it to write a different story.
Where will it take



19 What would happen to your favourite character in a different story? Can you write a new tale?

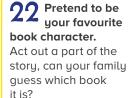


20 Design a new book cover for your favourite book. What will you



Reading den!
Build a den
using things from
around the house
and cosy up in there
to read a book.

headline!



Read aloud!
Grab your
favourite book and
read to someone
else, your family, a
pet or even your toys!

24 Who is the villain in your favourite book?
Can you make a wanted poster for them?

25 Get crafty! Make a mask of your favourite book character. You could use a paper plate, some cardboard or something else.

